Honeywell

Interactive Catalog Replaces Catalog Pages

Honeywell Sensing and Control has replaced the PDF product catalog with the new Interactive Catalog. The Interactive Catalog is a power search tool that makes it easier to find product information. It includes more installation, application, and technical information than ever before.



Click this icon to try the new Interactive Catalog.

Sensing and Control Honeywell Inc. 11 West Spring Street Freeport, Illinois 61032



Temperature Sensors

Platinum RTDs



FEATURES

- Resistance interchangeable
- Accurate
- Linear
- Fast
- Laser trimmed
- Bolt, cement-on or strap-on models

TYPICAL APPLICATIONS

- HVAC room, duct and refrigerant equipment
- OEM assemblies
- Electronic assemblies semiconductor protection, temperature compensation
- Process control temperature regulation

The HRTS is designed to measure surface temperatures from -200° to $+480^{\circ}$ C (-320° to $+900^{\circ}$ F) in printed circuit, temperature probe, or other applications.

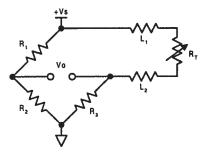
HRTS surface temperature sensors are fully assembled elements, ready to use, without the need for fragile splices to extension leads.

A thin layer of platinum is deposited on an alumina substrate and laser trimmed to a resistance interchangeability of $\pm 0.2\%$ with $\pm 0.5^{\circ}\text{C}$ accuracy or $\pm 0.1\%$ with $\pm 0.3^{\circ}\text{C}$ accuracy. The sensor chip is then glassed, wired and potted or ceramic fired to result in a cylindrical alumina package with either Teflon or fiber glass insulated lead wires.

ORDER GUIDE

HRTS-5760-B	Miniature, ceramic body, 28 ga TFE Teflon insulated leads (2-wire only)				
HRTS-61	Bolt-on, nickel plated copper alloy body, 24 ga fiberglass insulated leads, SST braid, TFE overwrap, spiral armor				
	-T	100 Ω , 0.00385 $\Omega/\Omega/^{\circ}$ C, 3-wire leads, DIN specification			
	-U	1000 Ω , 0.00375 $\Omega/\Omega/^{\circ}$ C, 2-wire leads			
		-0 ±0.2% Resistance Trim (Standard)			
		-1	±0.1% Resistance Trim (Optional)		
			-12	Standard length, HRTS-5760-B	
			-24	Standard length, HRTS-61	

Fig. 1: Wheatstone Bridge 2-Wire Interface



MOUNTING DIMENSIONS (for reference only)

HRTS-5760-B

304,8

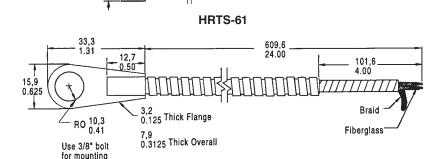


Fig. 2: Linear Output Voltage

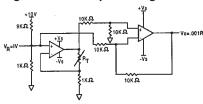
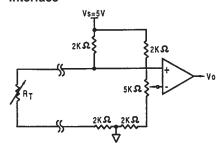


Fig. 3: Adjustable Point (Comparator) Interface



Temperature Sensors

Platinum RTDs

FUNCTIONAL BEHAVIOR

 $R_T = R_0(1 + AT + BT^2 - 100CT^3 + CT^4)$

RT = Resistance (Ω) at temperature T ($^{\circ}$ C)

 R_0 = Resistance (Ω) at 0°C

T = Temperature in °C

$$A = \alpha + \frac{\alpha \delta}{100} \qquad B = \frac{-\alpha \delta}{100^2}$$

$$C_{T<0} = \frac{-\alpha \beta}{100^4}$$

CONSTANTS

Alpha, α (°C ⁻¹)	0.00375 ±0.000029	0.003850 ±0.000010
Delta, δ (°C)	1.605 ± 0.009	1.4999 ± 0.007
Beta, β (°C)	0.16	0.10863
A (°C ⁻¹)	3.81×10 ⁻³	3.908×10 ⁻³
B (°C ⁻²)	-6.02×10 ⁻⁷	−5.775×10 ⁻⁷
C (°C-4)	-6.0×10^{-12}	-4.183×10 ⁻¹²

Both $\beta = 0$ and C = 0 for $T > 0^{\circ}C$

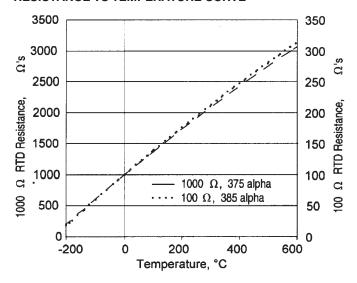
ACCURACY VS TEMPERATURE

HRTS platinum RTDs are available in two base resistance trim tolerances: $\pm 0.2\%$ or $\pm 0.1\%$. The corresponding resistance interchangeability and temperature accuracy for these tolerances are:

Tolerance	Standard ±0.2%		Optional ±0.1%	
Temperature (°C)	$\pm \Delta R^*$ (Ω)	±ΔT (°C)	$\pm \Delta R^*$ (Ω)	±ΔT (°C)
-200	6.8	1.6	5.1	1.2
-100	2.9	0.8	2.4	0.6
0	2.0	0.5	1.0	0.3
100	2.9	0.8	2.2	0.6
200	5.6	1.6	4.3	1.2
300	8.2	2.4	6.2	1.8
400	11.0	3.2	8.3	2.5
500	12.5	4.0	9.6	3.0
600	15.1	4.8	10.4	3.3

*1000 Ω RTD. Divide ΔR by 10 for 100 Ω RTD.

RESISTANCE VS TEMPERATURE CURVE



CAUTION

PRODUCT DAMAGE

The inherent design of this component causes it to be sensitive to electrostatic discharge (ESD). To prevent ESD-induced damage and/or degradation, take normal ESD precautions when handling this product.

SPECIFICATIONS

Sensor Type	Thin film platinum RTD: $R_{\circ} = 1000 \ \Omega \ @ \ 0^{\circ}\text{C}; \text{ alpha} = 0.00375 \ \Omega/\Omega/^{\circ}\text{C}$ $R_{\circ} = 100 \ \Omega \ @ \ 0^{\circ}\text{C}; \text{ alpha} = 0.00385 \ \Omega/\Omega/^{\circ}\text{C}$	
Temperature Range	HRTS-5760-B: -200° to +260°C (-320° to +500°F) HRTS-61: -75° to +425°C (-100° to +800°F)	
Temperature Accuracy	$\pm 0.5^{\circ}$ C or 0.8% of temperature @ 0.2% R $_{\circ}$ Trim $\pm 0.3^{\circ}$ C or 0.6% of temperature @ 0.1% R $_{\circ}$ Trim Optional	
Time Constant, 1/e	HRTS-5760-B: Typically 0.6 sec. on metal surfaces HRTS-61: Typically 20 sec. On metal surfaces	
Operating Current	2 mA max. for self-heating errors of 1°C 1 mA recommended	
Self-Heating	0.3 mW/°C	
Lead Material	Nickel coated stranded copper, Teflon or Fiberglass insulated	